ගියලු ම හිමිකම් ඇච්රිනි /  $\omega$ ුගුරා பதிப்புநிமையுடையது /  $All\ Rights\ Reserved$  ]

පැරණි නිර්දේශය/பழைய பாடத்திட்டம்/Old Syllabus)

අධාායන පොදු සහතික පතු (සාමානා පෙළ) විභාගය, 2017 දෙසැම්බර් கல்விப் பொதுத் தராதரப் பத்திர (சாதாரண தர)ப் பரீட்சை, 2017 டிசெம்பர் General Certificate of Education (Ord. Level) Examination, December 2017

චිතු I சித்திரம் Art


පැය එකයි ஒரு மணித்தியாலம் One hour

**Paper** Marks I II Ш Total Examiner 1 Examiner 2 **EMF** 

\* Answer all questions on this paper itself.

Index No.:....

Referring to given photograph, fill in the blanks to questions 1 to 5.



- This architectural construction was erected during the ...... period. 1.
- This is named as ......
- This was erected during the period of king ...... 3.
- This was constructed to protect ...... 4.
- The Buddha images placed within depicts ...... hand posture. 5.

[see page two

•	Give short answers to questions 6 to 10.
6.	Which 'Jataka story' is connected to the painting 'consecration of the white elephant' (Eli ettu dandeems depicted at Degaldoruwa temple?
7.	Who is the artist who created the famous cartoon character 'Punchi Singho'?
8.	What is the name of the tall pillars placed on either side of entrance to an Islamic temple?
••	while is the name of the tail piliars placed on either side of entrance to an islamic temple?
	***************************************
9.	What is the sculpture casted in bronze found among sculptures of Indus valley?
	······································
10.	Name the Italian artist who noticed the mixture (Th. 1 C.
10.	Name the Italian artist who painted the picture 'The last Supper'?
	***************************************
•	Select the most suitable answer for questions 11 to 15 and underline it.
11.	The largest temple adorned with large scale ceiling paintings and decorative patterns of Kandy period is,
	(1) Degaldoruwa temple. (2) Temple on pillars at Medawela.
	(3) Dambulla cave temple. (4) Temple of the Tooth, Kandy.
12.	Buddha image considered sculptured during the period of king Dhathusena in Anuradhapura is
	(1) Samadhi Buddha image. (2) Awkana Buddha image.
	(3) Pankuliya Buddha image. (4) Tholuwila Buddha image.
13.	The continues of (December) found in the state of the CITY to the
IJ.	The sculpture of 'Paarwathie' found in the vicinity of Hindu temples in Polonnaruwa  (1) is a Hindu bronze image of charming femininity.
	(2) is known as the female who lived on the rocks.
	(3) depicts the consort of God Shiva.
	(4) has been carved representing features of South Indian sculpture.
	C County Medical Bourpello.
4.	Saranath Buddha image at Saranath museum is
	(1) an image depicting 'Dhammachakka Hand Gesture' carved during Gupta period.
	(2) an appealing image with a decorated halo.
	(3) one of the images carved by Saranath school.
	(4) an Indian image depicting unsurpassed personality of Lord Buddha.
	- ·
5.	Picasso's painting 'Guvarnica' reveals that
	(1) a deep meaning can be expressed through colours.
	(2) feelings can be expressed powerfully in abstract shapes.
	(3) feelings can be expressed through the use of symbols.
	(4) realistic representation is a draw back in the expression of feelings.
	`

Select, from A, B, C, D, and E its letter on the dotted line.	the pictures that sho	ow close conne	ection to pictures from	n <b>16</b> to <b>20</b> and wr
its fetter on the dotted mie.	1	and a safe of the		in the second of the
	7,44			
453.3577				
				A A
	( )			
	`			
No.	4.4	The second secon		<b>1</b> 2
				A. Ja
				<b>1</b>
Situate Application	()			
	(,		V. A.	
				<b>建筑性</b>
				1. 武體
				C
	()			
		•		
			24A	/f.am.
			, (Sept. 187	
				D
			Annay, and water	
	()			
			<b>对数</b> 国际 生态电子	
FIELD .				THE COLUMN TWO IS NOT
			instituti at attituseisia	E E
			, bijade dombor	Later was the will
	()			
AND	()			
Fill in the blanks with suitable	word/s to complete th	e sentences 21	to 25.	
	1			•
***************************************	who was a	clever batic art	ist and an illustrator,	was an art inspect
too.				
Majority of Ajantha caves were	constructed as			halls.
The artist	who pain	nted many litho	o printed Buddhist p	aintings in Weste
realistic art style, rendered a gre	eat service to temple a	art.		
I ackon' is a surreme work of	art created in		noric	nd of Grance
'Laokon' is a supreme work of	an created in		perio	od of Greece.
The Egyptian painting compo	osed of natural anin	nal figures an	d stylized human fi	gures is named

32.

33.

34.

35,

Halo

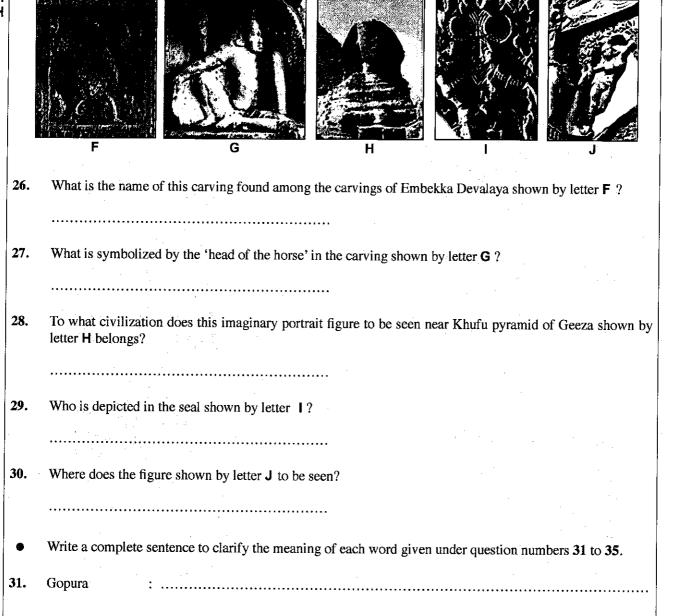
Casting

Harmica


**Papyrus** 

(Prabha mandalaya)

Answer questions 26 to 30 referring to pictures F, G, H, I and J.



• Identify the painting given below and write one meaningful sentence for each subtitle given from 36 to 40 appreciating its artistic qualities.



30.	Place and artist	:
37.	Theme	·
38.	Use of line and colour	:
39.	Composition	:
40.	Expression of feelings	1

ිසියලු ම හිමිකම් ඇවිරිණි / முழுப் பதிப்புரிமையுடையது /  $All\ Rights\ Reserved\ J$ 

# පැරණි නිර්දේශය/பழைய பாடத்திட்டம்/Old Syllabus

இ டுக்கு இது இது இது இது இது இது இது இது இது இத									
11 '	-		නු (සාමානා	_		•	-		
கல்விப்	பொதுத்	தராதரப் ப	பத்திர (சாதார	ண தர)ப்	பரீட்சை,	<b>2017</b> ц	செம்பர்		
General Certificate of Education (Ord. Level) Examination, December 2017									
චිතු	II				පැ	ය දෙකයි		$\bigcap$	
சித்திரம்	$\mathbf{H}$						ித்தியாலம்		
Art	П	J			T	vo hours	5		

### Important:

- \* Write your Index number clearly on the line given on the reverse of the answer script.
- \* Ensure that your drawing is quite dry before you hand it over to the Supervisor. Wet drawings will stick to each other and it will be disadvantageous to you.
- \* Water colour, poster colour, tempera, pastel or any colour medium that is not greasy and does not stick may be used.
- \* All objects should be kept below the eye level. In case they are not arranged properly the candidates may remind the Supervisor about it before the exam begins.

## Free Line Drawing and Pictorial Composition in colour

- \* Observe the objects in front of you.
  - 1. First do your preliminary sketch using the rough paper given to you.
  - 2. Draw and colour the objects as you see. Use the given special drawing paper for this.
- \* Tie two drawings together and hand over to the supervisor.
- \* Please note that the following points will be considered when assessing your work.
  - Study in free line
    - 1. Your skill in handling the relevant media in your preliminary sketch on the rough paper.

## Colour Drawing

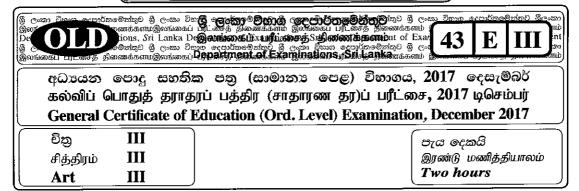
- 2. The objects should be composed artistically to suit the plane.
- 3. Your understanding of scales of measure, perspectives and three-dimensional effects.
- 4. Treatment of textural effects and showing characteristics of the given objects.
- 5. Your skill in handling the colour medium.
- 6. Suggestion of a suitable background and overall finishing.

#### N.B.

You are not expected to draw the whole board. You are free to adjust its measurements to suit the composition.

米 米 米

# පැරණි නිර්දේශය/பழைய பாடத்திட்டம்/Old Syllabus



## Important:

- \* You must draw only one drawing.
- \* Write your index number and question number clearly on the line given on the reverse of the answer script.
- \* Be sure that your drawing is completely dry before it is handed over to the Supervisor. Wet drawings may stick together and it will be disadvantageous to you.
- \* Use any of the following media.

  Water colour, poster paint, pastel or any other colour medium that is not greasy and does not stick.
- \* Drawing papers and tissue papers (for those who need it) will be provided.

#### Select one from either Part A or Part B or Part C

### Part A - Pictorial Composition

- 1. Fish sellers at the beach / pavement vendors in the town.
- 2. A herd of elephants going to water.
- 3. Friendly girls come to collect water at a well.
- 4. Sleepless city.

#### Part B - Design

- 5. Design a space of  $9 \times 9$  inches using a flower and a leaf, for a repeated pattern for chintz cloth material. Pay attention to the continuation of the pattern.
- 6. Design a carving suitable for a circular brass tray with concentric pattern using traditional designs.
- 7. Design an all over pattern for a rectangular table cloth of  $4 \times 3$  feet.

#### Part C - Graphic Art

- 8. Design a colourful book cover for a children's book named 'Ali Pancha'.
- 9. Design a poster on the topic 'Dengue is deadly'.
- 10. Design a suitable art work for an invitation card suitable for the annual art show in school.

\* \* \*